






SS22A THRU SS220A SCHOTTKY RECTIFIER



Features

- Schottky Brrier Chip
- Low Power Loss, High Efficiency
- Ideally Suited for Automatic Assembly
- Surge Overload Rating to 50A Peak
- Plastic Case Material has UL Flammability Classification Rating 94V-0
- This is a Pb Free Device
- All SMC parts are traceable to the wafer lot
- Additional testing can be offered upon request

Circuit Diagram



Mechanical Data

- Case: SMA, Molded plastic
- Terminals: Plated leads solderable per MIL-STD-750, Method 2026 guaranteed
- · Polarity: Color band denotes cathode end
- Mounting Position: Any

Maximum Ratings and Electrical Characteristics @T_A=25°C unless otherwise specified

Type Number	Symbol	SS 22A	SS 23A	SS 24A	SS 245A	SS 25A	SS 26A	SS 28A	SS 210A	SS 215A	SS 220A	Units
Peak Repetitive Reverse Voltage Working Peak Reverse Voltage DC Blocking Voltage	V _{RRM} V _{RWM} V _{DC}	20	30	40	45	50	60	80	100	150	200	V
RMS Reverse Voltage	V _{RMS}	14	21	28	31	35	42	56	70	105	140	V
Average forward rectified output current @T _A = 90°C	lo	2				А						
Non-Repetitive Peak Forward Surge Current 8.3ms Single half sine-wave superimposed on rated load (JEDEC Method)	I _{FSM}	50				А						
Forward Voltage (per element) @I _F =2.0A	V_{FM}		0.	.55		0	.7	0	.85	0.	92	V
Peak Reverse Current @T _A = 25°C At Rated DC Blocking Voltage @T _A = 100°C	I _{RM}	0.1 10			0.05 5				mA			
Typical Junction Capacitance(per leg) (Note 1)	e 1) C _J			28						pF		
Typical Thermal Resistance (per leg) (Note 2)		88							°C/W			
Operating and Storage Temperature Range	T _J , T _{STG}	-55 to +150							°C			

Note: 1. $V_R = 5V$, $T_C = 25$ °C, $f_{SIG} = 1MHz$

2. mounted on P.C. Board with 5.0mm² copper pad areas.

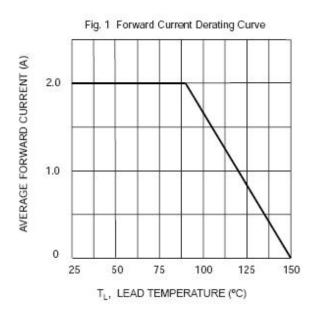
- China Germany Korea Singapore United States
 - http://www.smc-diodes.com sales@ smc-diodes.com •

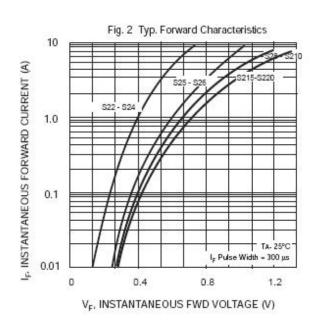


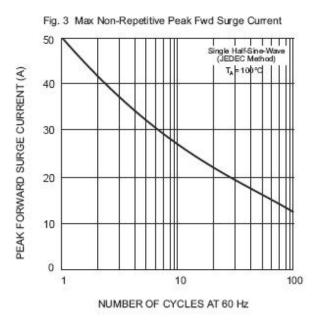


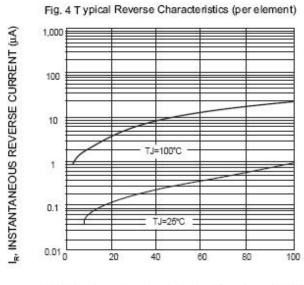


Ratings and Characteristics Curves









PERCENT OF RATED PEAK REVERSE VOLTAGE (%)

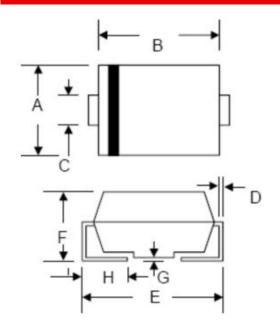
- China Germany Korea Singapore United States
 - http://www.smc-diodes.com sales@ smc-diodes.com •







Mechanical Dimensions SMA



SYMBOL	Millin	meters	Inches			
SYMBOL	Min.	Max.	Min.	Max.		
А	2.40	2.84	0.094	0.112		
В	3.99	4.75	0.157	0.187		
С	1.05	1.70	0.041	0.067		
D	0.15	0.51	0.006	0.020		
E	4.80	5.66	0.189	0.223		
F	1.90	2.95	0.075	0.116		
G	0.05	0.25	0.002	0.010		
Н	0.76	1.52	0.030	0.600		

Ordering Information

Device	Package	Shipping			
SS22A - SS220A	SMA (Pb-Free)	5000pcs / reel			

For information on tape and reel specifications, including part orientation and tape sizes, please refer to our tape and reel packaging specification.

Marking Diagram



Where XXXXX is YYWWL

 SS22A
 = Part Name

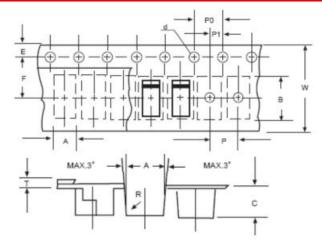
 YY
 = Year

 WW
 = Week

 L
 = Lot Number

Cautions: Molding resin Epoxy resin UL:94V-0

Carrier Tape Specification SMA



SYMBOL	Millimeters				
	Min.	Max.			
Α	2.97	3.17			
В	5.70	5.90			
С	2.32	2.52			
d	1.40	1.60			
Е	1.40	1.60			
F	5.60	5.70			
Р	3.90	4.10			
P0	3.90	4.10			
P1	1.90	2.10			
Т	0.25	0.35			
W	11.80	12.20			

- China Germany Korea Singapore United States
 - http://www.smc-diodes.com sales@ smc-diodes.com •







DISCLAIMER:

- 1- The information given herein, including the specifications and dimensions, is subject to change without prior notice to improve product characteristics. Before ordering, purchasers are advised to contact the SMC Sangdest Microelectronics (Nanjing) Co., Ltd sales department for the latest version of the datasheet(s).
- 2- In cases where extremely high reliability is required (such as use in nuclear power control, aerospace and aviation, traffic equipment, medical equipment, and safety equipment), safety should be ensured by using semiconductor devices that feature assured safety or by means of users' fail-safe precautions or other arrangement.
- 3- In no event shall SMC Sangdest Microelectronics (Nanjing) Co., Ltd be liable for any damages that may result from an accident or any other cause during operation of the user's units according to the datasheet(s). SMC Sangdest Microelectronics (Nanjing) Co., Ltd assumes no responsibility for any intellectual property claims or any other problems that may result from applications of information, products or circuits described in the datasheets.
- . 4- In no event shall SMC Sangdest Microelectronics (Nanjing) Co., Ltd be liable for any failure in a semiconductor device or any secondary damage resulting from use at a value exceeding the absolute maximum rating.
- 5- No license is granted by the datasheet(s) under any patents or other rights of any third party or SMC Sangdest Microelectronics (Nanjing) Co., Ltd.
- 6- The datasheet(s) may not be reproduced or duplicated, in any form, in whole or part, without the expressed written permission of SMC Sangdest Microelectronics (Nanjing) Co., Ltd.
- 7- The products (technologies) described in the datasheet(s) are not to be provided to any party whose purpose in their application will hinder maintenance of international peace and safety nor are they to be applied to that purpose by their direct purchasers or any third party. When exporting these products (technologies), the necessary procedures are to be taken in accordance with related laws and regulations..